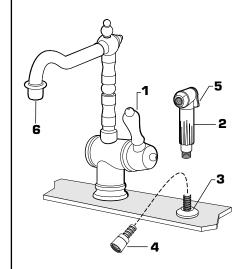
## **TEST INSTALLED FAUCET**

- Move HANDLE (1) into "off" position.
- Turn on water supplies and check all connections for leaks.



- Pull HAND SPRAY (2) from HOLDER (3) and disconnect HAND SPRAY (2) from HOSE (4). Pull HOSE (4) (HOSE should pull approximately 2 feet) and direct open HOSE END (4) into sink.
- Operate handle, in COLD and HOT positions, to flush water lines thoroughly.
- Connect HAND SPRAY (2) to HOSE END (4). Place HAND SPRAY (2) back into HOLDER (3), operate HANDLE (1) and check all connections for leaks.
- Check HAND SPRAY (2) operation:
  - With faucet on push front of LEVER (5) for a broad cleansing spray.

### **TROUBLE SHOOTING**

Low water flow from faucet:

- Remove AERATOR (6) and clean if necessary.
- Pull-Out Spray will not remove from faucet freely: Check that pull-out spray hose is not

### obstructed with plumbing connections or fittings under faucet.

## HELPFUL HINTS FOR CLEANING AND MAINTENANCE

The solid brass product you have just purchased has been designed to give you years of beauty and service. It is important to bring to your attention proper care and maintenance procedures, which will ensure its lasting beauty.

- First and foremost, it is important (as it is with any fine piece of jewelry or furniture) that the product be wiped clean and dry with a soft damp cloth after every use.
- Second, under no circumstances should an abrasive cleaner or combination cleaner/polish be used on JADO products. The abrasive nature of such products will eventually destroy the finish and void the warranty.
- In the event of stubborn blemishes shown on the finish, we recommend use of Windex window cleaner with a soft cloth, but we do not recommend it be used on an everyday basis.
- It is important to note that it is normal to expect signs of usage over time.

## Thank you for selecting JADO for your home

## TO THE PURCHASER OF JADO BRASS PRODUCTS

#### Attention installer:

Please leave This Pamphlet for The Owner

NOTICE: JADO products conform to industry requirements of water conservation under the ASTM / ANSI A112.18.1M-1994 plumbing code. Lavatory, bidet, wet bar and kitchen faucet sets have a maximum flow rate of 2.2GPM. Shower heads, hand showers and body sprays have a maximum flow rate of 2.5GPM

The state of California has mandated under Proposition #65 that manufactures of products, including faucets which come into contact with potable water, must warn the consumer if the product contains materials listed by the state as a carcinogen or reproductive toxin. Lead, which is contained in all brass faucets in limited amounts appears on the State's list.

Preliminary industry tests have indicated that users of faucets made from brass face no significant danger, however, California Proposition #65 requires that we provide you with the following notice

> Warning: This product contains an element known to the State of California to cause cancer of reproductive harm.

JADO BATHROOM AND HARDWARE MFG. CORP. 7845 East Paradise Lane Scottsdale, AZ 85260

#### JADO FAUCET LIFETIME FUNCTION AND FINISH LIMITED WARRANTY

JADO Bathroom & Hardware Manufacturing Corp. provides the following warranties only to the first residential owner of our products FINISHES JADO warrants this product to be free from defects in materials or workmanship for as long as the original consumer purchaser

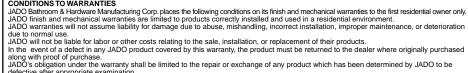
JADD warrants this product to be free from defects in materials or workmanship for as long as the original consumer purchaser owns their home. JADD will provide, free of charge, at it's sole option, replacement part(s) or product (or if no longer available, a comparable product) to replace those which have proven defective in materials or workmanship. Proof of purchase (original sales receipt) from the original consumer purchaser must be made available to JADD for all limited warranty claims. This limited warranty is non transferable. It does not apply in the event of product damage due to the use of other than genuine JADD replacement parts, installation error, abuse, misuse, or improper care and maintenance (whether performed by a plumber, contractor, service provider or member of the purchaser's household). The limited warranty excludes damage due to aggressive air or water conditions, or harsh or abrasive cleaners and/or materials. This limited warranty excludes damage due to aggressive usage, whose purchasers are hereby extended a two year limited warranty (with the exception of solenoid valves and other electronic components which carry a one year limited warranty) applying to all other terms of this limited warranty except duration. This limited warranty does not cover labor charges incurred and/or damages sustained in installation, repair or replacement, nor incidental or consequential damages. all of which are expressive disclaimed. This limited warranty is apolicable only to JADO faucets amoufactured atter June 1. 1996

does not cover labor charges incurred and/or damages sustained in installation, repair or replacement, nor incidential of consequential damages, all of which are expressly disclaimed. This limited warranty is applicable only to JADO faucets manufactured after June 1, 1996 and installed in the United States and/or Canada. This limited warranty gives the original consumer purchaser of an JADO faucet specific legal rights which may vary from state to state or from province to province. This limited warranty does not cover any liability for consequential or incidental damages, all of which are hereby expressly disclaimed, or the extension beyond the duration of this limited warranty of any implied limited warrantes, including those of merchantability or fitness for an intended purpose. In some states or provinces the exclusion or limitation of incidental or consequential been of the exclusion of an intended purpose. In some states or provinces the exclusion or limitation of incidental or consequential consequential or consequential consecuential or consequential consecuential consecuential consecuential consecuential consecuential consecuential consecuential consecuential consecuential cons damages is not allowed, so those exclusions may not apply to you.

POLISHED BRASS AND CUSTOM FINISH WARRANTY: A 1 YEAR LIMITED FINISH WARRANTY from date of purchase is provided to the first residential owner against defects in materials and workmanship. Due to the ever-changing finish of Patina products, the finish warranty is excluded. Warranty shall not include problems related to the installation of the product.

MECHANICS MECHANICAL WARRANTY: A LIFETIME LIMITED WARRANTY is provided to the first residential owner on parts to be free from failure related to defects in materials and workmanship but not installation.

#### CONDITIONS TO WARRANTIES



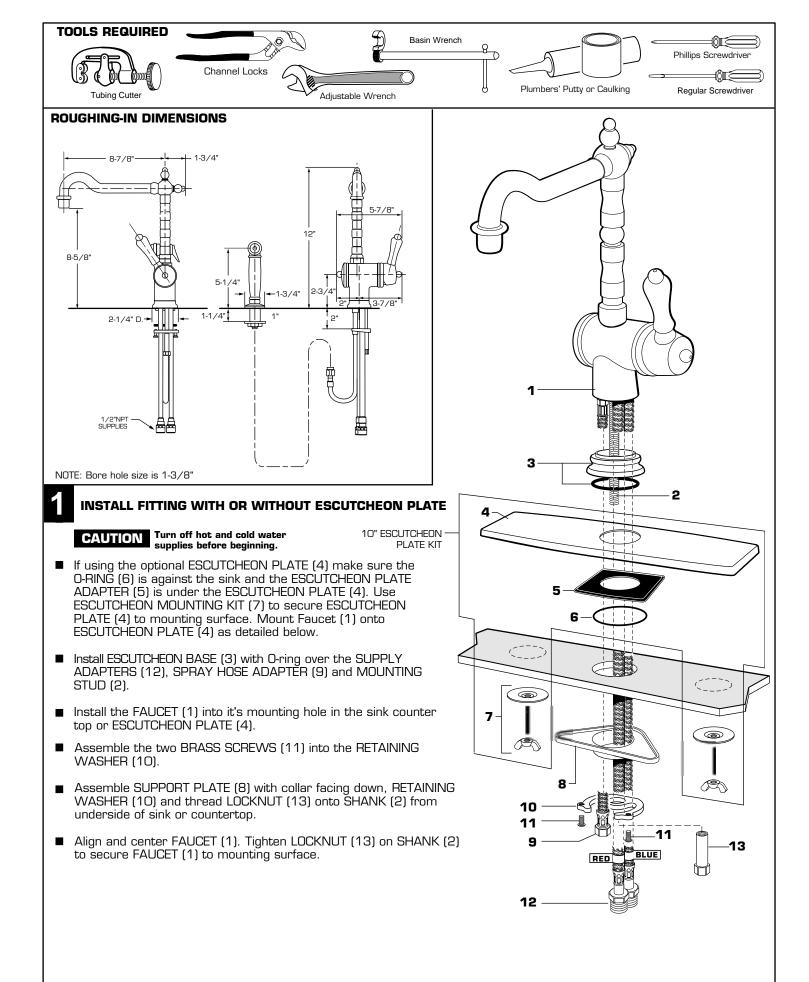
109161



### JADO USA

7845 East Paradise Lane Scottsdale, AZ 85260 Phone: (800) 227-2734 Fax: (800) 552-JAD0(5236) www.jadousa.com





## INSTALL SPRAY HOLDER (Model 850/860/...)

- Apply a bead of putty to the underside lip of SPRAY HOLDER (1).
- Place the SPRAY HOLDER (1) into the appropriate mounting hole. Assemble the RUBBER WASHER (2), BRASS WASHER (3) and LOCK NUT (4) onto the shank of SPRAY HOLDER (1). From below tighten LOCK NUT (4) to secure SPRAY HOLDER (1).

# 22 INSTALL HOSE AND SPRAY (Model 850/860/...)

- Remove RUBBER WASHER (5) and FIBER WASHER (6) FROM SPRAY HOSE (7). Feed the small end of the SPRAY HOSE (7) through the SPRAY HOLDER (1). Install the FIBER WASHER (6) into the COUPLING (9) of the spray connection on faucet. Tighten with two wrenches to make a water tight connection.
- Install the RUBBER WASHER (5) into the COUPLING (10) for the HAND SPRAY (8) and hand tighten. Place the HAND SPRAY (8) into the Spray holder (1).
- With HAND SPRAY seated in faucet body, install WEIGHT (13) onto HOSE (7) using two SCREWS (14). Locate the WEIGHT (13) two feet (2') from the underside of the sink deck. Tighten SCREWS (14) firmly.

## **20** WATER SUPPLY CONNECTIONS

NOTE: FLEXIBLE SUPPLIES OR BULL-NOSE RISERS MUST BE PURCHASED SEPARATELY.

- Connect the HOT water supply line to FLEXIBLE SUPPLY marked with a **Red** tag. Connect the COLD water supply line to FLEXIBLE SUPPLY marked with a **Blue** tag.
- Use 1/2" IPS FLEXIBLE SUPPLIES (11) or 3/8" O.D. BULL-NOSE RISERS (12). Use adjustable wrench to tighten connections. Do not over tighten. Be careful not to kink copper supply when bending. Use tubing cutter to cut to proper length.

